

# **VHF Monitoring Antenna**

20 - 520 MHz

Product Code: OMNI-A0155

### **SPECIFICATIONS:**

Electrical:	
Frequency range	20 – 520 MHz
Gain	See graph
VSWR	< 3:1, typical 2.5:1
Nominal impedance	50 Ω
Azimuth pattern	Omni-directional
Power handling	20 W CW
DC resistance	Short circuit
Connector	N-type female
Mechanical:	
Dimensions of base (I x d)	200 mm x 60 mm
Dimensions of radiator (I x d)	1300 mm x 35 mm max
Dimensions of radials (I x d)	1600 mm x 5 mm
Total length	1600 mm
Total diameter	3000 mm
Total mass	3 kg
Mounting	Mast-mount flange (40 – 100 mm)
Colour	Black, others on request
Environmental: designed to n	neet the following specifications
Temperature range	Storage: -30 °C to +70 °C
Weatherproofing	Operation -30 °C to +55 °C  IP66 rain resistant
Shock and vibration	MIL-STD-810E 516.4: vibration category 8, shock 40 g
Exposed materials	Painted aluminium and fibreglas


#### PRODUCT OVERVIEW:

This wideband manpack antenna covers the full VHF band with some extension to 20 MHz and 520 MHz. By covering the full VHF band in 1 antenna, it replaces 2 conventional high-power antennas, reducing clutter and the visual signature.

The matching section at the base of the antenna contains transformers and loading for the whip. This is mounted directly onto an L-shaped mounting bracket and an N-type connector. The whip extends from the top of the matching section. The radiating whip is loaded along its length to control the antenna radiation patterns.

The antenna comes with 5 radials, 1.6 m in length that connect into the base of the antenna. These radials make the antenna groundplane independent without compromising on electrical performance.

# VERSION: 1.4





### **PRODUCT FEATURES:**

- High efficiency VHF antenna
- Full-band coverage, takes the place of 2 regular antennas
- Groundplane independent

### **APPLICATION AREAS:**

- High-power systems
- Wideband monitoring

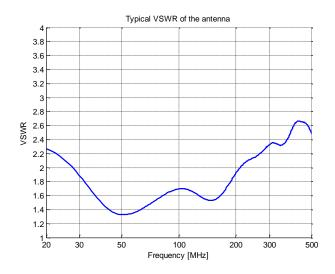
# **VHF Monitoring Antenna**

## 20 - 520 MHz

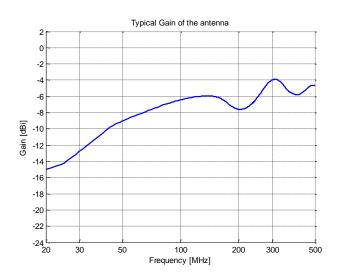
Product Code: OMNI-A0155 VERSION: 1.4

### **VSWR AND GAIN GRAPHS:**

## **Typical VSWR:**



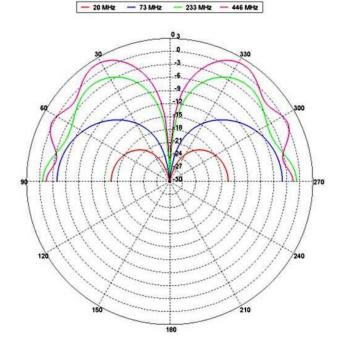
### **GAIN:**



### Radiation patterns:

### E-plane:

Radiation Patterns of the OMNI-A0155 (Elevation)



### H-plane:

Radiation Patterns of the OMNI-A0155 (Azimuth)

